1770 SF W/ 1000 SF PARTIAL BASEMENT BARNDOMINIUM PROJECT

REVIEW MODE



www.autodesk.com/revit



RIGHT SIDE BRAIN designs

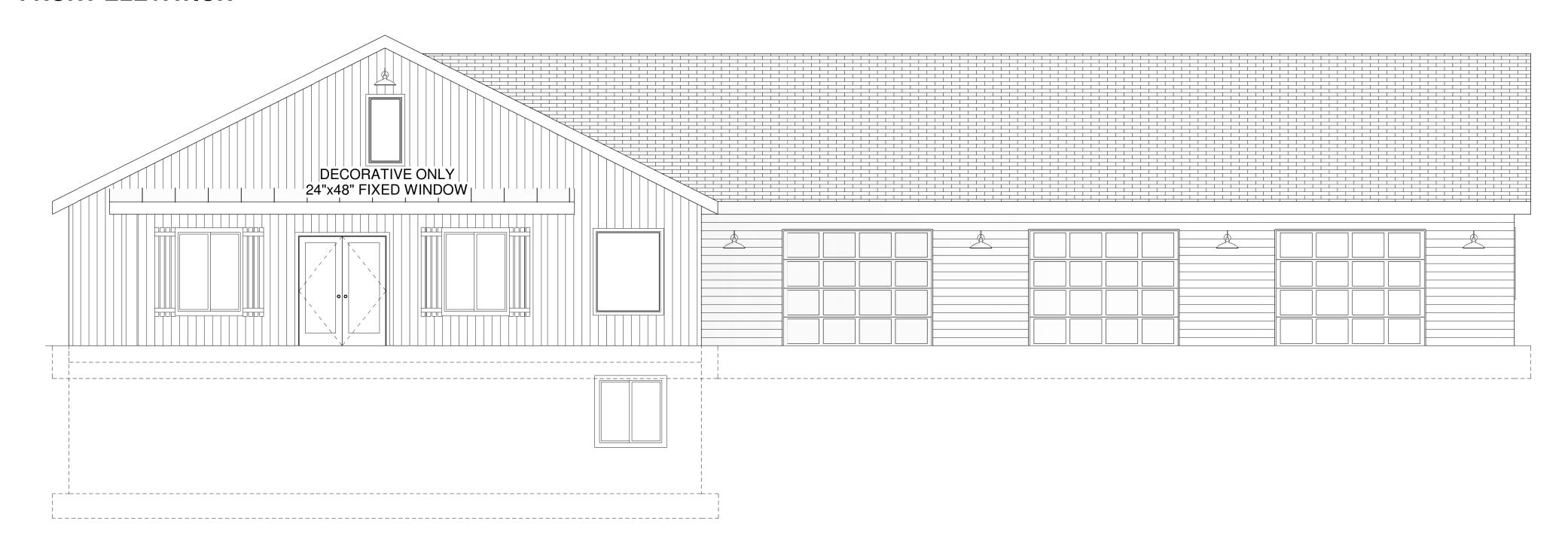
RSB Designs
drawings, plans, etc.
are the sole property
of RSB Designs and
may not be copied in
whole or part, printed
or otherwise
disseminated without
express written
permission of RSB
Designs.



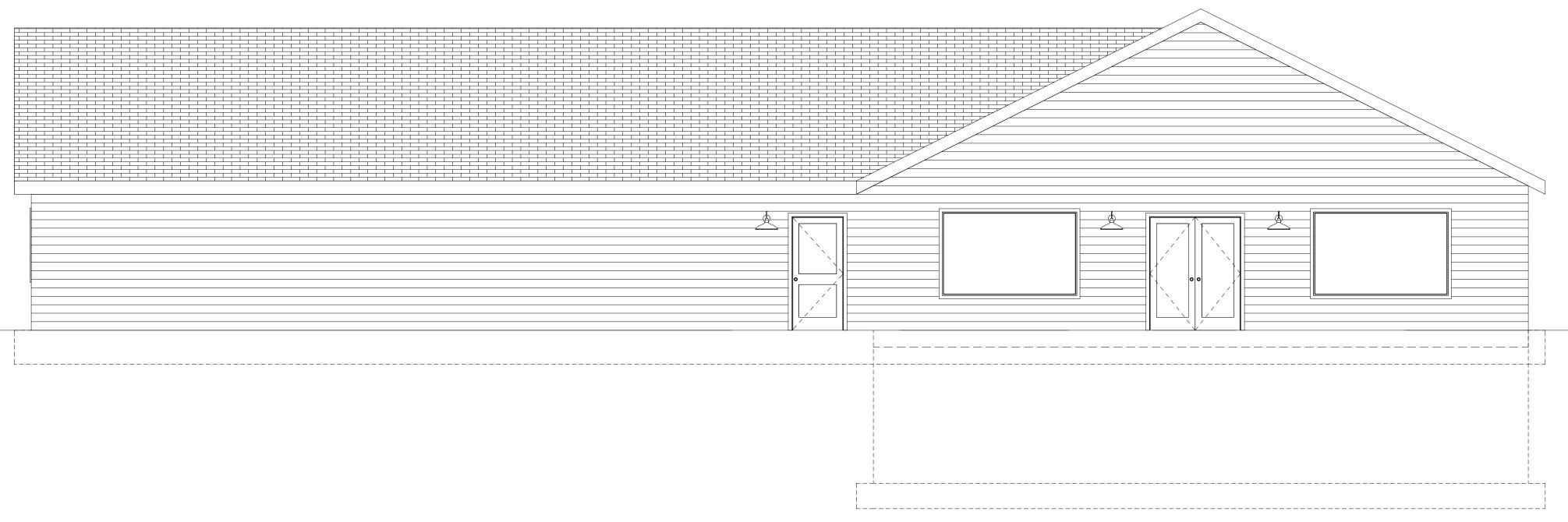
This floor plan is for informational purposes only. The details including but not limited to sizes and options are subject to change and should be independently verified by the buyer with the General Contractor.

Right Side Brain Designs 2405 6th Ave SW, Altoona (515) 890-9951 www.RSBDesigns.com

FRONT ELEVATION



REAR ELEVATION



DAVIS & REED HOMES

PARTIAL SLAB FOUNDATION 8'x8" Full Foundation Walls 2x6 x 8' Main Floor Exterior Walls


1770 SF W/ 1000 SF PARTIAL BASEMENT BARNDOMINIUM PROJECT

Lower Level

REVIEW MODE



www.autodesk.com/revi



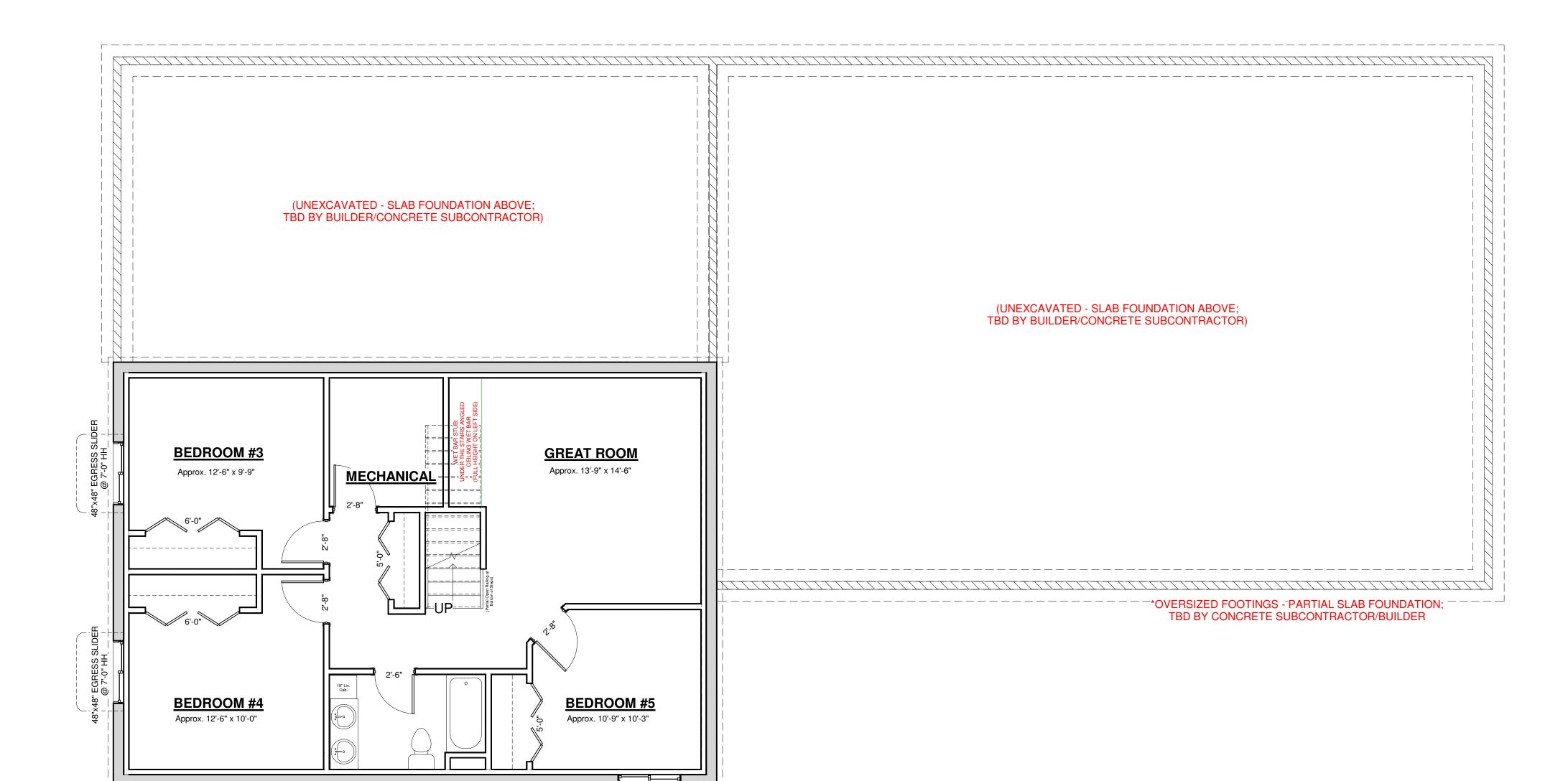
RIGHT SIDE BRAIN designs

RSB Designs
drawings, plans, etc.
are the sole property
of RSB Designs and
may not be copied in
whole or part, printed
or otherwise
disseminated without
express written
permission of RSB
Designs.



informational purposes only.
The details including but not limited to sizes and options are subject to change and should be independently verified by the buyer with the General Contractor.

Right Side Brain Designs 2405 6th Ave SW, Altoona (515) 890-9951 www.RSBDesigns.com



48"x48" EGRESS SLIDER @ 7'-0" HH

(CONCRETE PATIO SLAB ABOVE)


1770 SF W/ 1000 SF PARTIAL BASEMENT BARNDOMINIUM PROJECT

Main Level:

REVIEW MODE

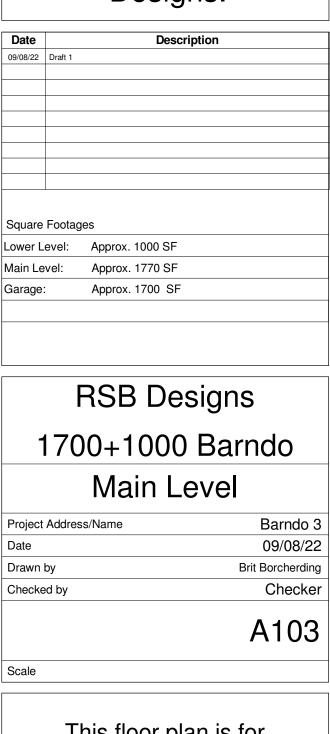


www.autodesk.com/revit



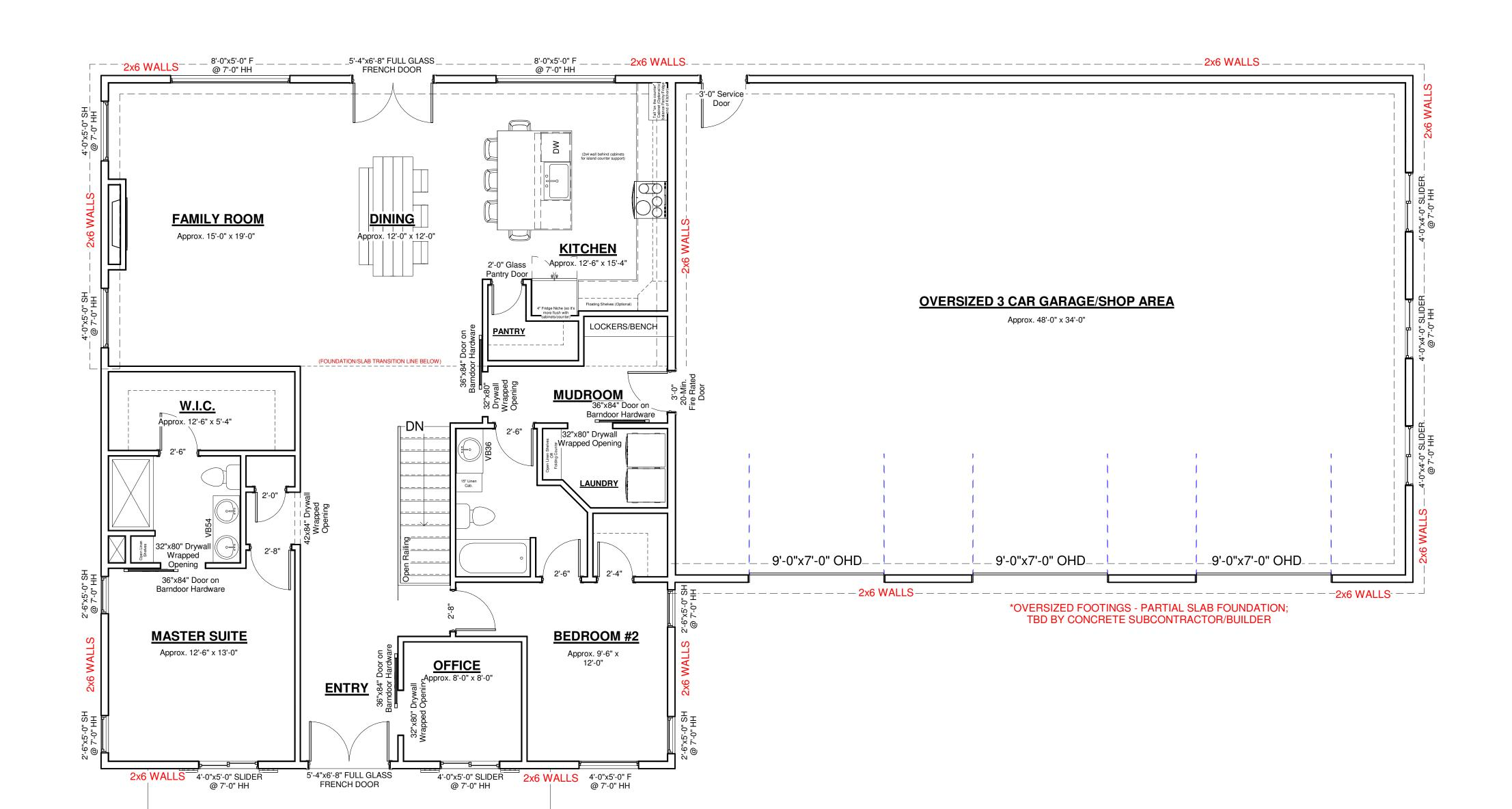
RIGHT SIDE BRAIN designs

RSB Designs
drawings, plans, etc.
are the sole property
of RSB Designs and
may not be copied in
whole or part, printed
or otherwise
disseminated without
express written
permission of RSB
Designs.



This floor plan is for informational purposes only. The details including but not limited to sizes and options are subject to change and should be independently verified by the buyer with the General Contractor.

Right Side Brain Designs 2405 6th Ave SW, Altoona (515) 890-9951 www.RSBDesigns.com



1770 SF W/ 1000 SF PARTIAL BASEMENT BARNDOMINIUM PROJECT RIGHT ELEVATION

REVIEW MODE



www.autodesk.com/revit



RIGHT SIDE BRAIN designs

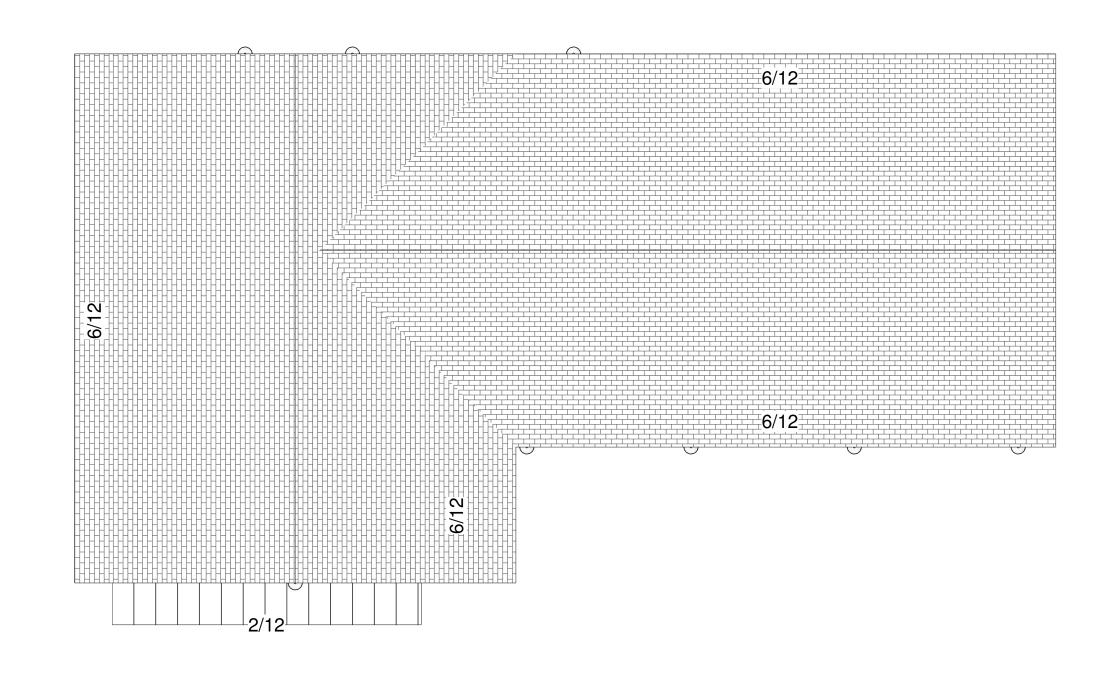
RSB Designs
drawings, plans, etc.
are the sole property
of RSB Designs and
may not be copied in
whole or part, printed
or otherwise
disseminated without
express written
permission of RSB
Designs.

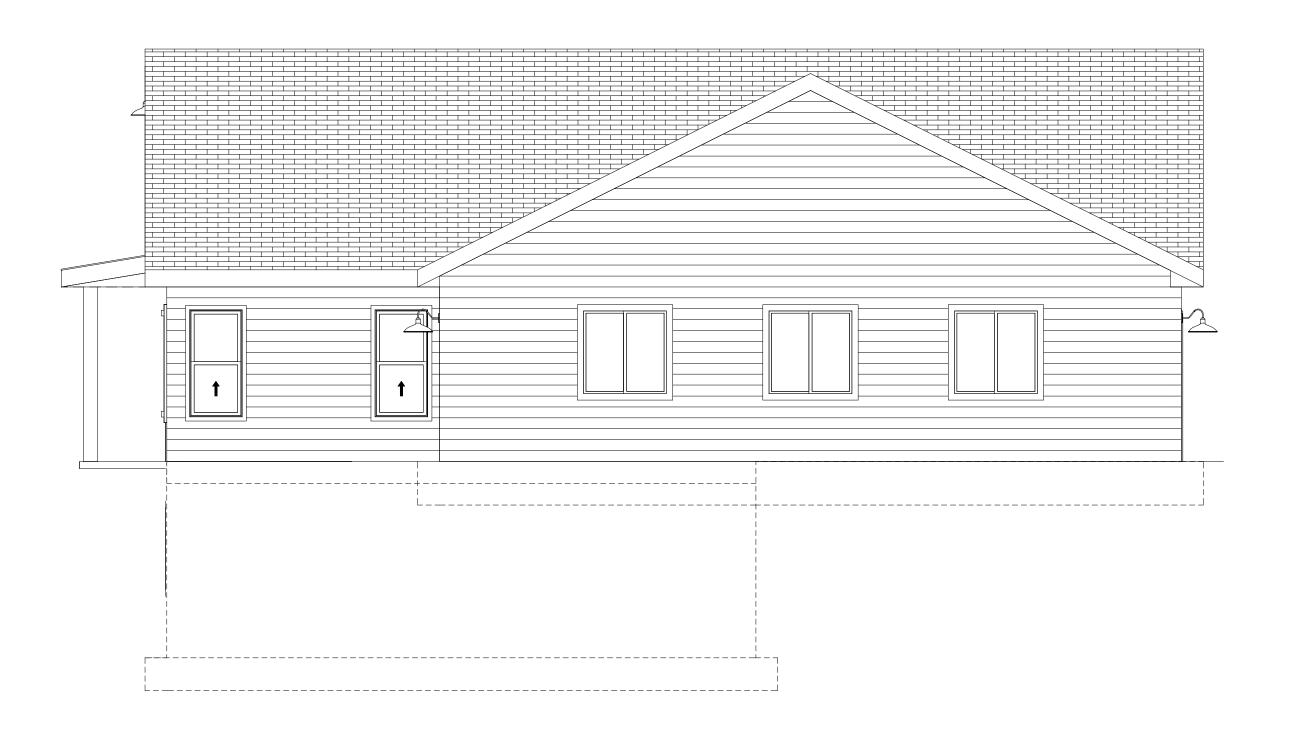


This floor plan is for informational purposes only. The details including but not limited to sizes and options are subject to change and should be independently verified by the buyer with the General Contractor.

Right Side Brain Designs 2405 6th Ave SW, Altoona (515) 890-9951 www.RSBDesigns.com

Roof Layout:





LEFT ELEVATION

